

Valparaiso at Wright State Sunday, January 10, 2010 - 3 p.m. CST

> Men's Basketball Contact: Aaron Leavitt Aaron.Leavitt@valpo.edu 219.464.6953 (phone) * 219.464.5762 (fax) 1009 Union Street * Valparaiso, IN * 46383 www.valpoathletics.com

2009-2010 CRUSADER SCHEDULE

DATE	OPPONENT	TIME	RESULT
Nov. 1	Indianapolis!	4 p.m.	L 88-83
Nov. 13	at Ball State	6 p.m.	L 88-78
Nov. 15	at #6/4 North Carolina	3 p.m.	L 88-77
Nov. 19	IU-South Bend	7:05 p.m.	W 78-56
Nov. 22	at #2/2 Michigan State #	11 a.m.	L 90-60
Nov. 27	at Georgia Southern #	6:30 p.m.	W 97-89
Nov. 28	vs. Troy #	2 p.m.	L 80-64
Nov. 29	vs. Arkansas-Fort Smith #	noon	W 86-74
Dec. 5	at #23/20 Butler *	6 p.m.	L 84-67
Dec. 9	at #5/5 Purdue	6 p.m.	L 86-62
Dec. 12	Toledo	2 p.m.	W 81-49
Dec. 19	Concordia (Wis.)	7:05 p.m.	W 83-57
Dec. 22	at IPFW	6 p.m.	L 75-72
Dec. 27	at Akron	1 p.m.	L 77-57
Dec. 31	Milwaukee *	7:05 p.m.	W 55-54
Jan. 2	Green Bay *	7:05 p.m.	L 64-58
Jan. 8	at Detroit *	6 p.m.	L 77-67
Jan. 10	at Wright State *	3 p.m.	
Jan. 14	Youngstown State *	7:05 p.m.	
Jan. 16	Cleveland State *	1 p.m.	
Jan. 21	at UIC *	7 p.m.	
Jan. 23	at Loyola *	3 p.m.	
Jan. 29	at Milwaukee *	7 p.m.	
Jan. 31	at Green Bay *	1 p.m.	
Feb. 4	Wright State *	7:05 p.m.	
Feb. 6	Detroit *	1 p.m.	
Feb. 8	UIC *	7:05 p.m.	
Feb. 11	at Cleveland State *	6 p.m.	
Feb. 13	at Youngstown State *	6:05 p.m.	
Feb. 17	Loyola *	7:05 p.m.	
Feb. 20	at TBA (BracketBusters)	TBA	
Feb. 26	Butler *	8 p.m.	
Mar. 2-9	at Horizon League Championsh		

All times Central.

Home games in bold and played at Athletics-Recreation Center.
! - indicates exhibition game

- at Legends Classic (Campus sites/Statesboro, Ga.)
* - indicates Horizon League game

2009-2010 CRUSADER ROSTER

#	Name	Pos.	Ht.	Wt.	Yr.	Hometown/High School [Prev. School]			
1	Michael Rogers	G	6'6"	215	Jr.	Kingston, Jamaica/Redemption [N.Y.] Christian			
3	Hrvoje Vucic	C	7'1"	220	Fr.	Split, Croatia/Faust Vrancic			
4	Cory Johnson	F	6'7"	225	R-Jr.	Duluth, Minn./Duluth East (Iowa State)			
5	Cameron Witt	F	6'9"	215	So.	Launceston, Tasmania, Australia/Launceston			
10	Brandon McPherson	G	6'1"	210	R-Sr.	Indianapolis, Ind./Lawrence North			
11	Nick Shelton	G	5'11"	150	So.	Frankenmuth, Mich./Frankenmuth			
14	Howard Little	G	6'3"	205	Jr.	Chicago, Ill./Stoneridge [Calif.] School			
15	Erik Buggs	G	5'10"	155	So.	Memphis, Tenn./Mitchell			
20	Tommy Kurth	G	6'1"	175	Fr.	Osceola, Ind./Penn			
23	Matt Kenney	G	6'3"	205	Fr.	Mooresville, Ind./Mooresville			
32	Brandon Wood	G	6'2"	190	R-So.	Kokomo, Ind./Kokomo (Highland C.C./Southern III.)			
33	Chris Halvorsen	F	6'8"	190	Fr.	St. Paul, Minn./Henry Sibley			
42	Milos Milosevic	F	6'7"	235	So.	Bar, Montenegro/Oakmont [Calif.] H.S. (Yuba College)			
45	Ryan Broekhoff	G	6'6"	185	Fr.	Frankston, Victoria, Australia/Australian Institute of Sport			
Н	Head Coach: Homer Drew (William Jewell '66) - 21st season at Valpo (608-408 overall; 339-286 at Valpo)								

Associate Head Coach: **Bryce Drew** (Valparaiso '98) - 5th season Assistant Coaches: **Luke Gore** (Bethel [Tenn.] '01) - 8th season; **Chris Sparks** (Valparaiso '00) - 3rd season

Student Assistant: **Jake Diebler** (Valparaiso '09) - 1st season Graduate Assistant: **Dan Hartfield** (Green Bay '09) - 1st season **The Matchup:** Valparaiso (6-10, 1-3 Horizon) looks to earn a split on the weekend Horizon League road swing, as the Crusaders play at Wright State (10-6, 3-2 Horizon) Sunday afternoon.

Last Time Out: Cory Johnson scored a career-high 31 points Friday evening, but it was not enough for Valparaiso, as the Crusaders saw a ten-point halftime lead erased as Detroit prevailed 77-67 in Detroit, Mich. Valpo held the Titans to just 24 first-half points to jump out to a double-digit advantage, but Detroit responded with 53 points in the final 20 minutes, including a late 21-6 run that gave them the lead for good. Johnson knocked down 10-of-16 from the floor, including his first three 3-pointers of the season, and 8-of-10 from the foul line for his 31 points, while he was joined in double figures by Brandon Wood, who poured in 13 points of his own.

Series History: Wright State leads the all-time series with the Crusaders by an 8-5 count, but the two teams have split six games since Valpo joined the Horizon League. The two teams last met in the first round of the Horizon League Championship on March 3, 2009 in Dayton, with the Raiders coming out on top, 68-56. Valpo trailed by double digits just 3:33 into the game, but fought back and eventually took the lead early in the second half before Wright State went on a 14-0 run to take control. The Crusaders got 14 points apiece from Jake Diebler and Michael Rogers, while De'Andre Haskins scored 13 first-half points to keep Valpo in the contest.

Following the Crusaders: Saturday's game, as always, can be heard live on the Valpo Sports Radio Network (WAKE, 1500 AM, Valparaiso; WEFM, 95.9 FM, Michigan City; WLPR, 89.1 FM, Lowell). Veteran broadcaster Todd Ickow returns for his 19th season on play-by-play for the Crusaders, while Valpo alumnus Andy Viano will handle the color commentary. Video for the game will be available through the Horizon League Network, while links for VSRN audio, video and live statistics can be found at www.valpoathletics.com.

SPORTS MEDIA RELATIONS

Requests to cover home games should be made through Aaron Leavitt, Associate Director of Sports Media Relations, by contacting 219-464-6953. Seating is available courtside at the ARC for working media. Media guides, game notes and statistics from both schools will be available to working media.

During the week, all player and coach interview requests should be directed to Aaron Leavitt. Media planning to attend practice should call ahead to Leavitt to confirm practice time. Game-day interviews prior to the match are not permitted. Coach Drew and requested players, as well as requested visiting personnel, will be available following the game.



Valparaiso at Wright State Sunday, January 10, 2010 - 3 p.m. CST

> Men's Basketball Contact: Aaron Leavitt Aaron.Leavitt@valpo.edu 219.464.6953 (phone) * 219.464.5762 (fax) 1009 Union Street * Valparaiso, IN * 46383 www.valpoathletics.com

HORIZON LEAGUE STANDINGS (as of Jan. 8)

_	(
TEAM	HL	OVR
Butler	4-0	11-4
Detroit	4-1	11-5
Green Bay	4-1	11-5
Wright State	3-2	10-6
Cleveland State	2-2	6-10
Loyola	2-3	11-4
Milwaukee	1-3	9-7
Valparaiso	1-3	6-10
Youngstown State	1-4	6-8
UIC	1-4	5-10

SCHEDULE

Saturday, January 9

*Green Bay at Milwaukee, 1 p.m. *UIC at Cleveland State, 4:30 p.m. *Loyola at Youngstown State, 6 p.m.

Sunday, January 10
*Butler at Detroit, noon
*Valparaiso at Wright State, 3 p.m.

Thursday, January 14

*Cleveland State at Butler, 6 p.m. *Detroit at Milwaukee, 7 p.m. *Wright State at Green Bay, 7 p.m. *Youngstown State at Valparaiso, 7:05 p.m.

Friday, January 15
*Loyola at UIC, 8 p.m.

*Cleveland State at Valparaiso, 1 p.m.

*Youngstown State at Butler, 1 p.m.

*Detroit at Green Bay, 7 p.m.

*Wright State at Milwaukee, 7 p.m.

Tale of Two Halves: Friday's loss at Detroit was the epitome of a tale of two halves on the defensive side of the ball for the Crusaders. The offense was consistent, as Valpo scored 34 points in the first half and 33 in the second half, hitting at a 51% clip from the floor for the game. But the Crusader defense, which held Detroit to just 34.8% shooting in the first half and just 24 points, allowed the Titans to connect on 64.3% of their attempts from the field in the final 20 minutes as Detroit scored 53 second-half points. In fact, Valpo's defense, which gave up points on just four of Detroit's final 16 possessions of the first half, gave up points on 18 of the Titans' final 21 possessions in the second stanza.

Change of Pace: The start of Horizon League play has brought a different style of play for the Crusaders to contend with. In non-league action, Valpo averaged over 70 possessions per game and scored 74.6 PPG while giving up 75.8 PPG. But in the Crusaders' four league games so far, they have averaged just 62.5 possessions per game. The lower number of possessions is a big part of the reason for the reduction in scoring for Valpo in league action, as the Crusaders are averaging just 61.8 PPG and giving up just 69.8 PPG within the league.

Turnovers Key: With fewer possessions, each one becomes that much more important, a theory which has played out in each of Valpo's last three games. Against Milwaukee, the Crusaders forced 19 turnovers while committing just 15 and held a 24-13 edge in points off turnovers, with every point proving important in their one-point win. Against Green Bay, however, Valpo forced just nine turnovers and committed 13 of its own in a six-point loss. Most recently at Detroit, the Crusaders committed 17 turnovers while forcing just 14 and trailed in the points off turnovers column, 21-9.

Multiple-Threat Offense: The Crusader offense, which leads the Horizon League with an average of 71.4 points/game, has four times this season featured two players with 20 or more points in the same game. Brandon Wood went for 25 in the season opener at Ball State and was joined by Cory Johnson with 21 points. Wood then dropped 30 on #6/4 North Carolina while Brandon McPherson scored 20 as well. Most recently, Wood tallied 21 points and Johnson 20 against Concordia, and the duo went for 23 and 22 points, respectively, at IPFW.

HORIZON LEAGUE STATISTICS (as of Jan. 8)

SIAIISIICS (as of Jan. 8)							
 Brandon Wood - Valpo Rahmon Fletcher - UWGB Gordon Hayward - Butler Norris Cole - CSU Cory Johnson - Valpo 	PPG 19.8 17.6 16.8 16.5 16.1						
REBOUNDING 1. Andy Polka - Loyola 2. Eli Holman - Detroit 3. Gordon Hayward - Butler 4. Randy Berry - UWGB 5. Jeremy Buttell - UIC	RPG 9.6 9.3 9.1 7.2 6.8						
ASSISTS 1. Courtney Stanley - Loyola 2. Bryquis Perine - UWGB 3. Ricky Franklin - UWM 4. Norris Cole - CSU 5. Andy Polka - Loyola	APG 4.3 4.1 3.9 3.6 3.3						
FIELD GOAL PCT. 1. Eli Holman - Detroit 2. Cory Johnson - Valpo 3. Brandon Wood - Valpo 4. Xavier Keeling - Detroit 5. Vaughn Duggins - WSU	FG% .626 .572 .493 .493 .487						
THREE-POINT PCT. 1. Seth Evans - UWGB 2. Bryquis Perine - UWGB 3. Ja'Rob McCallum - UWM 4. Brandon Wood - Valpo 5. Vytas Sulskis - YSU FREE THROW PCT. 1. Troy Tabler - WSU 2. Robo Kreps - UIC 3. Gordon Hayward - Butler 4. Jeremy Montgomery - CSU 5. Brandon McPherson - Valpo	3PT% .511 .463 .453 .451 .432 FT% .915 .911 .879 .875 .850						

Division I Scoring Record: Since Valparaiso made its move to the Division I ranks in the late 1970's, the Crusaders have had a number of players who could fill up the scoring column. Names like Lubos Barton, David Redmon, Casey Schmidt, Tracy Gipson, Raitis Grafs, Dan Oppland and of course Bryce Drew reside atop the Crusaders' career points and points per game charts. None of them, however, have scored as many points in a single game as Brandon Wood did Nov. 27 at Georgia Southern. Wood connected on 13-of-18 from the floor, including three 3-pointers, and 10-of-12 from the foul line to score a Valpo Division I record 39 points, also setting a new Legends Classic single-game scoring mark.

Tri-Captains: Head coach Homer Drew has appointed a trio of Crusaders to serve as captains for the 2009-2010 season. Fifth-year senior Brandon McPherson, redshirt-junior Cory Johnson and junior Howard Little will represent the Crusaders in that capacity this year. For McPherson, it is the fourth straight season he has been tabbed a captain.

HEAD COACH HOMER DREW

Dr. Homer Drew has built a championship legacy at Valpo and developed a program considered by many to be among the best at the NCAA Division I mid-major level. One of the longest-tenured head coaches in the country, the 2009-2010 season marks the seventh season in Drew's second stint at the helm of the Crusader program, and 21st season at Valpo overall.

Drew ranks seventh among active Division I head coaches in career victories with 602 wins; a number which places him 32nd all-time among coaches with at least 10 years of Division I coaching experience. Drew surpassed the 600-win milestone for his career during the 2008-09 campaign with a 71-47 victory over Loyola on Feb. 13, 2009. He also coached his 1,000th game overall as a head coach in Valpo's Horizon League Championship matchup with Wright State last year.



Valparaiso at Wright State Sunday, January 10, 2010 - 3 p.m. CST

Men's Basketball Contact: Aaron Leavitt
Aaron.Leavitt@valpo.edu
219.464.6953 (phone) * 219.464.5762 (fax)
1009 Union Street * Valparaiso, IN * 46383
www.valpoathletics.com

CRUSADER ALL-TIME LEADERS POINTS

	NAME	YEARS	POINT
1.	Bryce Drew	1994-98	2,142
2.	Tracy Gipson	1989-93	1,785
3.	Dan Oppland	2002-06	1,780
4.	Lubos Barton	1998-02	1,675
5.	Raitis Grafs	1999-03	1,621
6.	Bruce Lindner	1967-70	1,539
7.	Dick Jones	1965-68	1,520
8.	Harry Bell	1984-88	1,508
9.	David Redmon	1992-95	1,470
10.	Jim Ford	1985-89	1,436
11.	John Wolfenberg	1970-73	1,430
12.	Jeff Simmons	1978-82	1,395
13.	Mike Jones	1986-90	1,378
14.	Milo Stovall	1998-02	1,345
15.	Chuck Kriston	1960-63	1,287
16.	Darryl Ashby	1974-78	1,247
17.	Lance Barker	1991-95	1,196
18.	Scott Anselm	1985-89	1,195
19.	Vern Curtis	1964-67	1,190
20.	Urule Igbavboa	2005-pres.	1,182

REBOUNDS

	NAME	YEARS	BOARD
1.	Chris Ensminger	1992-96	910
2.	Raitis Grafs	1999-03	841
3.	Dan Oppland	2002-06	782
4.	Lubos Barton	1998-02	753
5.	Urule Igbavboa	2005-09	706
6.	Joaquim Gomes	2000-04	704
7.	John Wolfenberg	1970-73	702
8.	Jeff Simmons	1978-82	681
9.	Darryl Ashby	1974-78	662
10.	Harry Bell	1984-88	647
11.	Jim Ford	1985-89	641
12.	Ken Rakow	1964-67	622
13.	Wally Schultz	1970-73	584
14.	Bill Jenkins	1994-98	574
15.	Zoran Viskovic	1996-99	551
16.	Joel Oberman	1971-75	546
	Jon Robisch	1961-64	546
18.	Jim Stueve	1982-86	545
19.	Donald Bielke	1951-53	521
	Max Kipfer	1975-79	521

STEALS

	3 1	EALS	
	NAME	YEARS	STEALS
1.	Lubos Barton	1998-02	190
2.	Bryce Drew	1994-98	186
3.	Ali Berdiel	2001-06	176
4.	Scott Anselm	1985-89	174
5.	Milo Stovall	1998-02	165
6.	John McIlvain	1980-84	157
7.	Jamie Sykes	1993-98	150
8.	Raitis Grafs	1999-03	142
9.	Tracy Gipson	1989-93	138
10.	Jake Diebler	2005-pres.	130

Wood Scores in Bunches...: Redshirt sophomore guard Brandon Wood has proven to be among the most prolific scorers the Crusaders have seen in their D-I history, scoring 30 or more points twice already to join Bryce Drew and Dan Oppland as the only players in the last 15 years to score 30 multiple times in a career. Wood, who currently paces the Horizon League and is 24th in the nation with 19.8 points/game and also ranks third in the league in field goal percentage and fourth in 3-point percentage, also has reached at least 20 points on six other occasions, including a game-high 22 points in Valpo's thrilling win over Milwaukee.

...and Rebounds as Well: Not to be overlooked, the redshirt sophomore has also been a force on the glass in recent games. While Wood only pulled down two rebounds last time out at Detroit, he had averaged 6.3 rebounds/game over the previous seven games, pacing the Crusaders on the boards in four of those games. On the year, Wood is second on the team with 4.9 rebounds/game.

Johnson Has Career Game: Redshirt junior Cory Johnson entered this week having already scored 20 or more points four times on the season, but turned it up another level at Detroit on Friday, pouring in a career-best 31 points. Johnson connected on 10-of-16 from the floor, including going 3-for-3 from behind the arc after starting the season 0-for-4 from downtown in the first 15 games. He also connected on 8-for-10 from the foul line to close out his line.

Maintaining Consistency: Johnson has been among the Crusaders' most consistent players this season, pacing Valpo on the glass in nine games and reaching double figures in scoring on 14 occasions. On the year, he ranks among the league leaders in a number of categories, as he is second in the Horizon League in field goal percentage (.572), fifth in scoring (16.1 PPG) and seventh in rebounding (6.0 RPG).

Kenney Handles the Rock: Freshman guard Matt Kenney has shown an uncanny abillity to make smart decisions with the ball in his first season as a Crusader. The freshman has been superb this year at handling the basketball, dishing out 37 assists through 16 games while committing just nine turnovers, an assist/turnover ratio of 4.11. His ratio is tied for second-best nationally among all players averaging at least two assists/game. In fact, over the last nine games, the freshman has handed out 25 assists and only totaled four turnovers.

Quickly: Junior guard Howard Little paced the Crusaders in rebounding at Detroit with seven boards, the second time he has led Valpo in the category this year ... despite being just 6'3", Little is third on the team this season in rebounding (4.3 RPG) ... Valpo lost when leading at the half for the first time since Feb. 15 of last season, when it led UIC 43-40 at the break before falling 83-76 ... Friday was the third time this season that the Crusaders have lost despite shooting 50% or better from the floor ... Valpo leads all Horizon League schools in league-only play in 3-point percentage (.403) and is second in free throw percentage (.780).

CRUSADER ALL-TIME LEADERS ASSISTS

	NAME	YEARS	ASTS
1.	Bryce Drew	1994-98	626
2.	John McIlvain	1980-84	582
3.	Ali Berdiel	2001-06	507
4.	Jarryd Loyd	2004-08	405
5.	Todd Smith	1985-89	368
6.	Scott Anselm	1985-89	360
	Lubos Barton	1998-02	360
8.	Jamie Sykes	1993-98	359
9.	Rob Cavanaugh	1990-94	329
10.	Tracy Gipson	1989-93	316
11.	Milo Stovall	1998-02	295
12.	Jared Nuness	1997-02	290
13.	Tim Hostetler	1974-78	284
14.	Greg Tonagel	1998-04	280
15.	Brandon McPherson	2005-pres.	257
16.	Ron Howard	2003-06	247
17.	Jake Diebler	2005-09	225
18.	Mike Jones	1986-90	217
19.	Darryl Ashby	1974-78	201
20.	Randy Okrzesik	1980-82	200

FIELD GOAL PCT.

	NAME	YEARS	FG%
1.	Zoran Viskovic	1996-99	59.5%
2.	Ivan Vujic	1998-00	56.3%
3.	Raitis Grafs	1999-03	55.7%
4.	Urule Igbavboa	2005-pres.	53.6%
5.	Chris Ensminger	1992-96	52.3%
6.	Morris Smith*	1979-81	52.2%
7.	Dan Oppland	2002-06	51.7%
8.	Jeff Simmons	1978-82	51.5%
9.	Bill Jenkins	1994-98	50.4%
10.	Anthony Allison	1994-96	50.1%
	Minimum 500	field goal attemb	·c


Minimum 500 field goal attempts

* - Failed to meet min. attempts requirement, but retains position when given minimum

THREE-POINT PCT.

			911
	NAME	YEARS	3PT%
1.	Samuel Haanpää	2006-08	44.5%
2.	Bryce Drew	1994-98	43.5%
	Shawn Huff	2004-08	43.5%
4.	Lance Barker	1991-95	42.8%
5.	Seth Colclasure	2002-06	42.6%
6.	Rob Cavanaugh	1990-94	42.3%
7.	Casey Schmidt	1992-94	41.0%
8.	Mike Jones	1986-90	40.9%
	Brandon McPherson	2005-pres.	40.9%
10.	Scott Anselm	1985-89	39.1%
	3.51.4		

Minimum 150 career attempts



Valparaiso at Wright State Sunday, January 10, 2010 - 3 p.m. CST

Men's Basketball Contact: Aaron Leavitt Aaron.Leavitt@valpo.edu 219.464.6953 (phone) * 219.464.5762 (fax) 1009 Union Street * Valparaiso, IN * 46383 www.valpoathletics.com

TEAM COMPARISON

	TALDO	WICH
	VALPO	WSU
Record	6-10	10-6
Points Scored	71.4	69.8
Points Allowed	74.2	60.5
First Half Pts.	33.4	34.3
Second Half Pts.	37.9	35.5
FG%	46.6%	45.3%
Opp. FG%	47.2%	42.9%
3-pt. %	38.1%	39.0%
Opp. 3-pt. %	37.8%	36.4%
Free Throw %	70.5%	76.2%
Total Rebounds	30.8	29.9
Offensive Rebs.	9.8	9.8
Reb. Margin	-2.0	-0.2
Assists	14.8	13.9
Turnovers	14.5	12.8
TO Forced	14.4	17.1
Steals	8.1	5.8
Blocks	2.0	2.4
Fouls	20.6	19.6
Home Attendance	e 2,664	5,291

			G	AIVI	=-0	1-G <i>F</i>	1 IVI					
OPPONENT	DATE	SCORE	W/L	FG-FGA	PCT	3FG-FGA	PCT	FT-FTA	PCT	REB	ASST	TO
at Ball State	11/13	88-78	L	27-63	.429	7-22	.318	17-24	.708	29	18	9
at #6/4 UNC	11/15	88-77	L	29-67	.433	12-27	.444	7-10	.700	23	14	9
IU-South Bend	11/19	78-56	W	26-51	.510	7-19	.368	19-29	.655	38	13	19
at #2/2 Mich. St.	11/22	90-60	L	21-64	.328	4-23	.174	14-21	.667	31	12	9
at Georgia Southern	11/27	97-89	W	31-55	.564	9-17	.529	26-32	.813	34	23	19
vs. Troy	11/28	80-64	L	23-60	.383	9-27	.333	9-13	.692	31	16	14
vs. ArkFort Smith	11/29	86-74	W	35-60	.583	8-17	.471	8-14	.571	34	24	11
at #23/20 Butler *	12/5	84-67	L	24-45	.533	7-15	.467	12-15	.800	20	14	15
at #5/5 Purdue	12/9	86-62	L	19-45	.422	5-18	.278	19-24	.792	28	9	18
Toledo	12/12	81-49	W	31-59	.525	12-23	.522	7-13	.538	34	18	9
Concordia	12/19	83-57	W	33-62	.532	8-19	.421	9-15	.600	45	27	19
at IPFW	12/22	75-72	L	25-50	.500	5-17	.294	17-27	.630	36	9	18
at Akron	12/27	77-57	L	18-40	.450	6-16	.375	15-21	.714	22	5	18
Milwaukee *	12/31	55-54	W	20-51	.392	7-15	.467	8-10	.800	31	10	15
Green Bay *	1/2	64-58	L	18-48	.375	4-17	.235	18-23	.783	31	10	13
at Detroit *	1/8	77-67	L	26-51	.510	7-15	.467	8-11	.727	26	14	17

CAME DV CAME

2009-10 TEAM MILESTONES

Most points 97, at Georgia Southern Fewest points 55, Milwaukee Most points allowed 90, at Michigan St. Fewest points allowed 49, Toledo Highest FG percentage .583, vs. Ark.-Fort Smith Lowest FG percentage .328, at Michigan St. Highest opponent FG percentage .578, at Ball St. Lowest opponent FG percentage .310, Concordia Most three-pointers made 12, twice Most three-pointers attempted 27, twice 11, vs. Ark.-Fort Smith Most three-point makes allowed 1, Toledo Fewest three-point makes allowed Most free throws made 26, at Georgia Southern Most free throws attempted 32, at Georgia Southern Most free throw makes allowed 32, at Ball St. Fewest free throw makes allowed 7, Milwaukee Most rebounds 45, Concordia Most offensive rebounds 16, Concordia Fewest rebounds 20, at Butler Most rebounds allowed 45, at Michigan St. Fewest rebounds allowed 21, at Butler Most assists 27, Concordia Fewest assists 5, at Akron 19, three times Most turnovers Fewest turnovers 9, four times Most turnovers forced 20, at Georgia Southern Fewest opponent turnovers 9, twice Most fouls 30, at Ball St.

14, twice

Fewest fouls

2009-10 INDIVIDUAL MILESTONES

39, Wood at Georgia Southern Most points, game Most points, half 21, Wood at Georgia Southern (1st) Highest FG% (min. 5 att.) .800, Kenney Milwaukee Highest 3PT% (min. 3 att.) 1.000, Johnson at Detroit Highest FT% (min. 4 att.) 1.000, seven times (M.R. Wood Green Bay) Most rebounds 12, Johnson IUSB Most assists 7, Kenney vs. Ark.-Fort Smith 7, Johnson at IPFW Most turnovers 5, Johnson at Purdue Most steals Most blocks 3, Johnson vs. Ark.-Fort Smith Most minutes played 37, twice (M.R. Johnson at Detroit)

VALPO'S RECORD WHEN...

Shooting better than opp.	5-1	
Shooting worse than opp.	1-8	
Leading at halftime	5-1	
Trailing at halftime	1-9	
Outrebounding opp.	4-1	
Outrebounded by opp.	2-9	
Scoring 75+ points	5-2	
Scoring 70-74 points	0-1	
Scoring 60-69 points	0-5	
Scoring less than 60	1-2	
Committing more TOs	4-7	
Committing fewer TOs	2-3	
Game decided by 5 or less pts.	1-1	
Game decided by 6-10 pts.	1-3	
Game decided by 11-15 pts.	1-1	
Game decided by 15+ pts.	3-5	
Making more threes than opp.	2-5	



Valparaiso at Wright State Sunday, January 10, 2010 - 3 p.m. CST

Men's Basketball Contact: Aaron Leavitt
Aaron.Leavitt@valpo.edu
219.464.6953 (phone) * 219.464.5762 (fax)
1009 Union Street * Valparaiso, IN * 46383
www.valpoathletics.com



#1 MICHAEL ROGERS

Guard * Junior * 6'6" Kingston, Jamaica/ Redemption [N.Y.] Christian

- Has appeared in all 16 games this season, making six starts
- Enters game at Detroit just three points shy of 500 for his career
- Played season-high 34 minutes in start 12/31 vs. Milwaukee, scoring eight points
- Came off bench with 11 points, five rebounds and season-high three assists 12/19 vs. Concordia
- Scored nine points on a trio of 3-pointers 12/12 against Toledo
- Connected on three trifectas en route to seasonhigh 12 points 12/5 at #23/20 Butler
- Matched career best with four free throws made 11/27 at Georgia Southern

				uuu	.vaipoaini	ciics.com							
Opponent Date	GS	Min	FG-FGA	3FG-FGA	FT-FTA	O-D	REB	PF	Α	TO	Blk	Stl	Pts
at Ball St. 11/13	3 *	12	2-3	0-0	2-2	0-2	2	0	1	0	0	1	6
at #6/4 UNC 11/15	5 *	20	0-3	0-3	0-0	0-1	1	1	2	0	0	2	0
IU-South Bend 11/19)	20	1-5	1-4	1-2	2-4	6	0	0	2	0	0	4
at #2/2 MSU 11/22	*	22	2-7	0-4	0-0	3-1	4	1	1	2	0	0	4
at Ga. Southern 11/27	7	14	1-2	1-1	4-4	0-1	1	0	0	2	0	1	7
vs. Troy 11/28	3	10	0-2	0-2	0-0	0-0	0	0	0	1	0	3	0
vs. ArkFort Smith 11/29)	14	4-4	1-1	0-0	0-1	1	1	1	1	0	0	9
at #23/20 Butler 12/5		25	4-6	3-4	1-2	1-1	2	2	2	1	1	0	12
at #5/5 Purdue 12/9		16	3-6	1-3	0-0	0-2	2	3	1	2	0	0	7
Toledo 12/12	2	15	3-6	3-4	0-0	2-1	3	0	1	0	0	1	9
Concordia (Wis.) 12/19	9	21	4-8	2-4	1-2	2-3	5	2	3	2	0	1	11
at IPFW 12/22	2	10	1-1	0-0	0-0	1-0	1	4	0	1	1	0	2
at Akron 12/2	7	15	0-2	0-1	1-2	0-1	1	2	1	1	0	0	1
Milwaukee 12/3	1 *	34	4-10	0-2	0-0	0-2	2	2	1	3	0	1	8
Green Bay 1/2	*	28	1-4	1-3	0-0	0-1	1	3	1	1	0	0	3
at Detroit 1/8	*	32	2-6	1-2	0-0	1-2	3	3	1	3	0	0	5
2009-2010 Pct./Per Game	16-6	308 19.3	32-75 .427	14-38 .368	10-14 .714	12-23	35 2.2	24	16 1.0	22	2	10	88 5.5
CAREER Pct./Per Game	78-41	1649 21.1	190-432 .440	61-190 .321	56-85 .659	88-198	3 286 3.7	111	72 0.9	104	9	53	497 6.4

Season Highs

 Points
 12, at Butler (12/5/09)

 Rebounds
 6, IUSB (11/19/09)

 Assists
 3, Concordia (12/19/09)

 FG Made
 4, four times (M.R. 12/13/09)

 3Pt Made
 3, twice (M.R. 12/12/09)

 FT Made
 4, at Georgia Southern (11/27/09)

Career Highs

 Points
 23, Marian (11/15/08)

 Rebounds
 15, Wright St. (1/10/09)

 Assists
 6, Green Bay (1/24/09)

 FG Made
 11, Marian (11/15/08)

 3Pt Made
 5, Wright St. (3/1/08)

 FT Made
 4, four times (M.R. 11/27/09)



#4 CORY JOHNSON

Forward * Sr./Jr. * 6'7" Duluth, Minn/Duluth East [lowa State]

- Only Crusader to start all 16 games this year
- Ranks among league's best in scoring (16.1, 5th), rebounding (6.0, 7th) and field goal pct. (.572, 2nd)
- Has scored in double figures 14 times, including 20 or more points on five occasions
- Paced Crusaders in rebounding in nine games
- Hit first three 3-pointers of season in 10-of-16 effort en route to career-best 31 points last time out at Detroit
- Scored 26 points on 12-of-16 shooting 11/29 vs. Arkansas-Fort Smith
- Recorded double-double with 16 points and 12 rebounds 11/19 against IU-South Bend
- Second on team with 21 steals on the season, including Valpo season-high five at #5/5 Purdue 12/9

Opponent	Date	GS	Min	FG-FGA	3FG-FGA		O-D	REB	PF	Α	TO	Blk	Stl	Pts
at Ball St.	11/13	*	35	9-14	0-1	3-8	4-5	9	2	0	2	0	3	21
at #6/4 UNC	11/15	*	29	3-11	0-1	1-1	3-2	5	4	4	3	0	1	7
IU-South Bend	11/19	*	34	6-9	0-0	4-6	4-8	12	2	1	1	2	2	16
at #2/2 MSU	11/22	*	30	6-14	0-1	4-9	1-1	2	1	1	2	0	0	16
at Ga. Southern	11/27	*	16	4-9	0-0	6-7	3-2	5	5	2	2	0	0	14
vs. Troy	11/28	*	23	4-10	0-0	3-4	5-3	8	1	0	1	1	0	11
vs. ArkFort Smith	11/29	*	34	12-16	0-0	2-5	4-5	9	2	2	3	3	0	26
at #23/20 Butler	12/5	*	27	6-8	0-0	5-5	1-4	5	4	2	2	0	0	17
at #5/5 Purdue	12/9	*	27	3-7	0-1	5-6	2-2	4	4	2	2	0	5	11
Toledo	12/12	*	26	7-10	0-0	1-3	3-6	9	1	1	0	1	3	15
Concordia (Wis.)	12/19	*	21	9-13	0-0	2-2	2-3	5	0	1	2	2	2	20
at IPFW	12/22	*	34	7-9	0-0	8-13	4-4	8	4	0	7	0	1	22
at Akron	12/27	*	27	4-6	0-0	3-4	0-2	2	2	0	3	0	1	11
Milwaukee	12/31	*	29	2-8	0-0	1-1	0-5	5	3	0	2	0	2	5
Green Bay	1/2	*	28	3-6	0-0	8-9	1-2	3	5	0	3	1	0	14
at Detroit	1/8	*	37	10-16	3-3	8-10	3-2	5	2	2	1	1	1	31
2009-2010		16-16	457	95-166	3-7	64-93	40-56	96	42	18	36	11	21	257
Pct./Per Game			28.6	.572	.429	.688		6.0		1.1				16.1

Season Highs

 Points
 31, at Detroit (1/8/10)

 Rebounds
 12, IUSB (11/19/09)

 Assists
 4, at North Carolina (11/15/09)


 FG Made 12, vs. Ark.-Fort Smith (11/29/09)

 3Pt Made
 3, at Detroit (1/8/10)

 FT Made
 8, three times (M.R. 1/8/10)

Career Highs (at Valpo)

Points 31, at Detroit (1/8/10)
Rebounds 12, IUSB (11/19/09)
Assists 4, at North Carolina (11/15/09)
FG Made 12, vs. Ark.-Fort Smith (11/129/09)
37t Made 3, at Detroit (1/8/10)
FT Made 8, three times (M.R. 1/8/10)



Valparaiso at Wright State Sunday, January 10, 2010 - 3 p.m. CST

> Men's Basketball Contact: Aaron Leavitt Aaron.Leavitt@valpo.edu 219.464.6953 (phone) * 219.464.5762 (fax) 1009 Union Street * Valparaiso, IN * 46383 www.valpoathletics.com



#5 **CAMERON** WITT

Forward * Sophomore * 6'9" Launceston, Tasmania, Australia/Launceston

- Has appeared in 14 of Valpo's 16 games this year
- Saw 14 minutes of action 1/2 against Green Bay, going for four points and four rebounds
- Played key 11 minutes in first half 12/31 against Milwaukee, tying for team-high honors and setting a season high with five rebounds
- Made first start of season 12/27 at Akron
- Posted season-best six points 11/28 vs. Troy
- Saw a season-high 19 minutes of action 11/15 at #6/4 North Carolina
- Matched career best with four assists against the Tar Heels

						www	.vaipoaime	1105.00771								
	Opponent	Date	GS	Min	FG-FGA	3FG-FGA	FT-FTA	O-D	REB	PF	Α	то	Blk	StI	Pts	
	at Ball St.	11/13		11	0-2	0-1	0-0	0-1	1	4	1	0	0	0	0	
	at #6/4 UNC	11/15		19	0-3	0-0	0-0	0-1	1	3	4	1	1	0	0	
	IU-South Bend	11/19		2	0-0	0-0	0-0	0-0	0	2	0	2	0	0	0	
	at #2/2 MSU	11/22		7	0-2	0-0	0-0	0-0	0	3	0	0	0	0	0	
	at Ga. Southern	11/27		13	1-4	0-0	0-0	0-1	1	4	1	1	0	1	2	
	vs. Troy	11/28		14	3-6	0-0	0-0	0-3	3	5	2	3	0	0	6	
	vs. ArkFort Smith	11/29		2	1-2	0-0	0-0	0-0	0	1	0	0	0	0	2	
	at #23/20 Butler	12/5					Di	d Not P	lay							
,	at #5/5 Purdue	12/9		11	0-0	0-0	0-0	1-1	2	1	0	2	0	0	0	
•	Toledo	12/12		14	1-3	0-0	0-0	0-2	2	4	1	1	1	0	2	
	Concordia (Wis.)			9	1-3	0-0	0-0	1-1	2	4	0	2	0	0	2	
	at IPFW	12/22		1	0-0	0-0	0-0	0-1	1	0	0	0	0	0	0	
	at Akron	12/27	*	13	0-1	0-0	0-0	0-1	1	5	0	1	0	0	0	
	Milwaukee	12/31		11	1-2	0-0	0-0	3-2	5	1	0	2	1	0	2	
	Green Bay	1/2		15	2-4	0-0	0-1	1-3	4	1	0	1	0	0	4	
	at Detroit	1/8					Di	d Not P	lay							
,																
	2009-2010		14-1	142	10-32	0-1	0-1	6-17	23	38	9	16	3	1	20	
t	Pct./Per Game			10.1	.313	.000	.000		1.8		0.6				1.4	
ı	CAREER		45-10	558	73-166	3-21	16-33	31-48	79	103	24	51	16	4	165	
	Pct./Per Game			12.4	.440	.143	.485		1.8		0.5				3.7	

Points Rebounds Assists FG Made 3Pt Made FT Made

Points

Assists

FG Made

3Pt Made


FT Made

Season Highs

6, vs. Troy (11/28/09) 5, Milwaukee (12/31/09) 4, at North Carolina (11/15/09) 3, vs. Troy (11/28/09) None None

Career Highs

16, Marian (11/15/08) Points Rebounds 7, twice (M.R. 2/18/09) 4, twice (M.R. 11/15/09) Assists FG Made 8, Marian (11/15/08) 3Pt Made 1, three times (M.R. 2/7/09) 3, twice (M.R. 2/21/09) FT Made



#10 **BRANDON McPHERSON**


Guard * 5th/Sr. * 6'1" Indianapolis, Ind./ Lawrence North

- Has appeared in all 16 games this year, making ten starts
- Fifth-year senior is just 35 points shy of becoming the 29th player at Valpo to reach 1,000 career points
- Currently ranks fifth in league in free throw percentage (.850) and eighth in 3-point percentage (.413)
- Just three trifectas shy of Valpo's all-time top-ten in 3-pointers made; tied for eighth in career 3-point percentage (.409)
- Leads team in assists with 2.6/game; 257 career assists ranks 15th in Crusader history
- Has scored in double figures six times on the year
- Came up with steal and game-winning basket in final seconds 12/31 against Milwaukee
- Set a new career high with 25 points 11/19 against IU-South Bend, including five 3-pointers

													041	-
- - - - - - - - - - - - - -	ate	GS		FG-FGA	3FG-FGA		O-D	REB	PF	Α	TO	Blk	Stl	Pts
at Ball St. 11/	/13	*	29	2-7	1-4	6-7	1-2	3	2	6	1	0	0	11
at #6/4 UNC 11/	/15	*	31	7-14	4-6	2-2	0-2	2	4	0	1	0	1	20
IU-South Bend 11/	/19	*	28	7-9	5-6	6-8	0-1	1	3	2	4	0	1	25
at #2/2 MSU 11/	/22	*	28	3-10	2-5	1-2	0-2	2	4	3	1	0	0	9
at Ga. Southern 11/	/27	*	33	3-7	2-3	2-2	1-2	3	4	6	4	0	2	10
vs. Troy 11/	/28	*	20	2-5	2-5	0-0	0-1	1	1	3	2	0	1	6
vs. ArkFort Smith 11/	/29		31	6-12	4-8	2-2	0-2	2	2	4	2	0	1	18
at #23/20 Butler 12	2/5	*	31	2-6	0-1	2-2	2-0	2	1	3	4	0	2	6
at #5/5 Purdue 12	2/9		25	1-2	0-1	2-2	0-0	0	2	1	1	0	0	4
Toledo 12	/12	*	24	5-13	3-8	2-2	0-1	1	3	3	1	0	0	15
Concordia (Wis.) 12		*	23	3-8	1-3	1-2	0-5	5	4	1	0	1	0	8
` '	/22	*	31	3-10	0-3	2-2	0-1	1	5	2	3	0	0	8
	/27		23	2-4	1-3	3-3	0-2	2	1	0	2	0	0	8
	/31		21	1-5	0-1	1-2	0-0	0	2	3	1	1	1	3
	/2		20	2-6	1-3	2-2	0-1	1	3	4	1	0	Ó	7
	/8		21	1-5	0-3	0-0	0-0	0	3	1	3	0	0	2
at Detion	70		21	1-5	0-3	0-0	0-0	U	3	'	3	U	U	
2009-2010	1	16-10	419	50-123	26-63	34-40	4-22	26	44	42	31	2	9	160
Pct./Per Game		10-10	26.2	.407	.413	.850	7-22	1.6		2.6	٠.	-	•	10.0
Total el Gallie			20.2	.407	.710	.000		1.0		2.0				10.0
CAREER	1	13-68	2657	330-712	131-320	174-224	42-181	223	254	257	173	12	53	965
Pct./Per Game		. 5 00	23.5	.463	.409	.777	0	2.0		2.3			-	8.5
i ct.// er Gaille			20.0	.+03	03	.,,,,		2.0		2.5				0.5

Season Highs 25, IUSB (11/19/09) Rebounds 6, twice (M.R. 11/27/09) 7, twice (M.R. 11/19/09) 5, IUSB (11/19/09) 6, twice (M.R. 11/19/09)

Career Highs Points 25, IUSB (11/19/09) Rebounds 6, twice (M.R. 2/1/07) Assists 9, Marquette (11/27/06) FG Made 8, at Evansville (12/5/06) 3Pt Made 5, three times (M.R. 11/19/09) 8, twice (M.R. 12/23/06 FT Made



Valparaiso at Wright State Sunday, January 10, 2010 - 3 p.m. CST

> Men's Basketball Contact: Aaron Leavitt Aaron.Leavitt@valpo.edu 219.464.6953 (phone) * 219.464.5762 (fax) 1009 Union Street * Valparaiso, IN * 46383 www.valpoathletics.com



#14 **HOWARD** LITTLE

Guard * Junior * 6'3" Chicago, III./Stoneridge [Calif.] School

- Has started 12 of Valpo's 16 games this season, including each of the last eight
- Leads Crusaders in steals (1.5/game); ranks third on squad in rebounding (4.3/game)
- Has scored in double figures five times on the year
- Paced Valpo and tied season high with seven rebounds last time out at Detroit
- Posted ten points, five rebounds (including four offensive) and three steals 1/2 against Green Bay
- Scored a season-high 14 points 12/5 at #23/20 Butler, going 6-of-10 from the floor
- Pulled down seven rebounds 12/22 at IPFW

						wwu	vaipoaini.	ciiis.com							
	Opponent	Date	GS	Min	FG-FGA	3FG-FGA	FT-FTA	O-D	REB	PF	Α	то	Blk	Stl	Pts
	at Ball St.	11/13	*	20	4-6	2-3	0-0	1-2	3	5	0	1	1	2	10
	at #6/4 UNC	11/15	*	15	1-6	0-2	0-0	1-3	4	3	0	1	0	1	2
	IU-South Bend	11/19	*	31	5-9	0-2	1-3	1-3	4	2	2	0	1	2	11
	at #2/2 MSU	11/22	*	26	1-4	0-1	0-0	5-1	6	1	3	0	0	3	2
	at Ga. Southern	11/27		24	2-3	0-0	2-3	1-3	4	3	4	2	0	4	6
	vs. Troy	11/28		13	1-6	0-2	0-0	0-2	2	0	0	1	0	1	2
	vs. ArkFort Smith	11/29		30	3-7	2-2	2-2	3-2	5	4	3	1	0	2	10
	at #23/20 Butler	12/5		31	6-10	0-3	2-4	0-2	2	1	3	1	0	1	14
	at #5/5 Purdue	12/9	*	25	0-3	0-2	1-2	0-3	3	4	0	3	0	1	1
	Toledo	12/12	*	24	2-5	1-2	0-0	0-3	3	1	0	0	0	1	5
	Concordia (Wis.)	12/19	*	24	1-4	0-2	0-1	4-2	6	2	5	3	1	0	2
	at IPFW	12/22	*	26	2-5	0-1	1-2	1-6	7	5	0	1	0	1	5
	at Akron	12/27	*	27	2-4	0-1	2-4	1-3	4	2	2	4	0	0	6
	Milwaukee	12/31	*	14	1-3	0-0	0-1	2-2	4	1	0	1	1	0	2
	Green Bay	1/2	*	30	4-7	0-2	2-4	4-1	5	5	1	3	0	3	10
٠	at Detroit	1/8	*	20	3-3	0-0	0-0	3-4	7	1	2	1	0	2	6
	2009-2010		16-12	380	38-85	5-25	13-26	27-42	69	40	25	23	4	24	94
	Pct./Per Game			23.8	.447	.200	.500		4.3		1.6				5.9
	CAREER		82-43	1618	173-415	51-155	77-141	111-154	1265	169	84	96	8	86	474
	Pct./Per Game		02-40	19.7		.329	.546	117-10-	3.2	. 33	1.0	-00	J		5.8
	· cui. c. cuillo					.520									

Season Highs

Points Rebounds Assists FG Made 3Pt Made FT Made

14, at Butler (12/5/09) 5, Concordia (12/19/09) 6, at Butler (12/5/09) 2, twice (M.R. 11/29/09) 2, five times (M.R. 1/2/10)

Career Highs

28, Green Bay (1/24/09) Points 14, vs. Iona (11/22/08) Rebounds Assists 9, Green Bay (1/24/09) 6, Green Bay (1/24/09) FG Made 3Pt Made FT Made 6, Akron (2/21/09)



#20 **TOMMY KURTH**

Guard * Freshman * 6'1" Osceola, Ind./ Penn

- Freshman has appeared in 15 games this year, starting each of the last eight
- Solid ballhandler is second on team with assist/ turnover ratio of 2.09
- Pulled down a career-best six rebounds at IPFW
- Handed out four assists and registered four steals 12/19 against Concordia
- Knocked down a pair of triples for career-high six points 12/5 at Butler
- Dished out five assists without committing a turnover in first career game 11/13 at Ball State


	Opponent	Date	GS	Min	FG-FGA	3FG-FGA	FT-FTA	O-D	REB	PF	Α	ТО	Blk	Stl	Pts
	at Ball St.	11/13		21	0-3	0-3	0-0	0-1	1	2	5	0	0	2	0
	at #6/4 UNC	11/15		8	1-1	1-1	0-2	0-0	0	2	0	0	0	0	3
	IU-South Bend	11/19		8	1-1	1-1	0-0	0-1	1	1	0	0	0	0	3
	at #2/2 MSU	11/22		15	0-1	0-1	0-0	0-1	1	3	1	0	1	1	0
	at Ga. Southern	11/27		3	0-0	0-0	0-0	0-0	0	0	0	1	0	0	0
	vs. Troy	11/28		14	0-3	0-2	0-0	0-2	2	1	2	0	0	2	0
	vs. ArkFort Smith	11/29					Die	d Not F	Play						
	at #23/20 Butler	12/5		16	2-2	2-2	0-0	0-1	1	3	2	1	0	1	6
d	at #5/5 Purdue	12/9	*	26	1-3	0-2	1-1	0-0	0	1	2	2	0	1	3
'	Toledo	12/12	*	27	1-1	1-1	1-3	0-4	4	1	2	0	0	1	4
	Concordia (Wis.)	12/19	*	28	0-0	0-0	0-0	0-3	3	2	4	1	0	4	0
	at IPFW	12/22	*	27	1-4	1-3	0-0	1-5	6	1	1	2	0	1	3
	at Akron	12/27	*	25	0-1	0-1	0-0	0-1	1	3	0	3	0	1	0
	Milwaukee	12/31	*	21	0-1	0-1	0-0	0-2	2	2	2	0	0	0	0
	Green Bay	1/2	*	20	0-0	0-0	2-3	0-1	1	0	1	0	0	0	2
-	Detroit	1/8	*	28	1-3	1-2	0-0	0-4	4	1	1	1	0	1	3
/	2009-2010 Pct./Per Game		15-8	287 19.1	8-24 .333	7-20 .350	4-9 .444	1-26	27 1.8	23	23 1.5	11	1	15	27 1.8

Season Highs 6, at Butler (12/5/09) 6, at IPFW (12/22/09) Rebounds 5, at Ball St. (11/13/09) FG Made 2, at Butler (12/5/09) 3Pt Made 2, at Butler (12/5/09) FT Made 1, twice (M.R. 12/12/09)

Points

Assists

Career Highs Points 6, at Butler (12/5/09) Rebounds 6, at IPFW (12/22/09) Assists 5, at Ball St. (11/13/09) FG Made 2, at Butler (12/5/09) 3Pt Made 2, at Butler (12/5/09) FT Made 1, twice (M.R. 12/12/09



Valparaiso at Wright State Sunday, January 10, 2010 - 3 p.m. CST

Men's Basketball Contact: Aaron Leavitt
Aaron.Leavitt@valpo.edu
219.464.6953 (phone) * 219.464.5762 (fax)
1009 Union Street * Valparaiso, IN * 46383
www.valboatbletics.com



#23 MATT KENNEY

Guard * Freshman * 6'3" Mooresville, Ind./ Mooresville

- Has appeared in all 16 games, making five starts
- Leads team with 4.11 assist/turnover ratio, tied for second nationally among players averaging at least two assists/game
- Over last ten games, has handed out 25 assists and committed just four turnovers
- Played career-high 26 minutes 12/31 in win over Milwaukee, scoring ten points on 4-of-5 shooting
- Knocked down three 3-pointers en route to career-high 11 points 11/28 vs. Troy
- Registered seven assists without a turnover in win over Arkansas-Fort Smith 11/29

						www	vaipoatnie.	tics.com							
	Opponent	Date	GS	Min	FG-FGA	3FG-FGA	FT-FTA	O-D	REB	PF	Α	то	Blk	Stl	Pts
	at Ball St.	11/13		20	0-1	0-1	2-3	2-0	2	4	2	1	0	1	2
	at #6/4 UNC	11/15		24	3-6	0-1	2-2	2-1	3	0	3	0	0	2	8
	IU-South Bend	11/19		21	0-5	0-2	0-0	0-2	2	2	1	0	0	1	0
	at #2/2 MSU	11/22		9	0-1	0-1	0-0	0-2	2	1	2	1	0	0	0
	at Ga. Southern	11/27	*	14	1-2	0-1	0-0	0-1	1	0	2	1	0	1	2
	vs. Troy	11/28	*	23	3-5	3-5	2-2	0-0	0	1	2	2	0	0	11
	vs. ArkFort Smith	11/29	*	25	1-3	0-2	0-1	0-3	3	2	7	0	0	2	2
	at #23/20 Butler	12/5	*	19	1-2	1-1	0-0	0-1	1	4	0	1	1	0	3
.	at #5/5 Purdue	12/9	*	17	3-5	0-1	3-5	1-2	3	1	2	0	0	0	9
'	Toledo	12/12		19	2-5	0-1	1-1	1-2	3	2	2	0	0	1	5
	Concordia (Wis.)	12/19		15	0-0	0-0	0-0	1-0	1	3	4	1	0	2	0
	at IPFW	12/22		20	1-2	0-1	0-0	0-2	2	4	1	0	0	1	2
	at Akron	12/27		14	1-2	1-1	4-4	0-1	1	0	1	0	0	1	7
	Milwaukee	12/31		26	4-5	2-3	0-0	1-1	2	3	2	2	1	2	10
	Green Bay	1/2		14	0-4	0-3	0-0	0-0	0	2	2	0	0	0	0
	at Detroit	1/8		26	2-6	1-3	0-0	0-2	2	2	4	0	0	2	5
r															
t	2009-2010		16-5	306	22-54	8-27	14-18	8-20	28	31	37	9	2	16	66
	Pct./Per Game			19.1	.407	.296	.778		1.8		2.3				4.1

 Points
 11, vs. Troy (11/28/09)

 Rebounds
 3, four times (M.R. 12/12/09)

 Assists
 7, vs. Ark.-Fort Smith (11/29/09)

 76 Made
 4, Milwaukee (12/31/09)

 3Pt Made
 3, vs. Troy (11/28/09)

FT Made

| Career Highs | 11, vs. Troy (11/28/09) | Rebounds | 3, four times (M.R. 12/12/09) | Assists | 7, vs. Ark.-Fort Smith (11/29/09) | 4, Milwaukee (12/31/09) | 3Pt Made | 3, vs. Troy (11/28/09) | FT Made | 4, at Akron (12/27/09)



#32 BRANDON WOOD

Guard * Jr./So. * 6'2" Kokomo, Ind./Kokomo [Highland C.C./Southern III.]

- Transfer has started 15 of 16 games this year
- Leads Horizon League and team with 19.8 points/game, which is good for 24th nationally
- Scored in double figures 15 times and surpassed 20 points on eight occasions
- Has paced Valpo in the scoring column in 11 games
- Recorded a game-high 22 points 12/31 in HL win over Milwaukee
- Set a new Crusader D-I record with 39 points 11/27 at Georgia Southern, going 13-of-18 from the floor and 10-of-12 from the foul line
- Posted 30 points, including six 3-pointers, 11/15 at #6/4 North Carolina
- Ranks third in league in field goal percentage (.493) and fourth in 3-point percentage (.451)

Opponent	Date	GS	Min	FG-FGA	3FG-FGA	FT-FTA	O-D	REB	PF	Α	то	Blk	Stl	Pts
at Ball St.	11/13	*	30	9-23	3-6	4-4	4-1	5	3	2	3	0	1	25
at #6/4 UNC	11/15	*	34	12-19	6-10	0-1	0-1	1	4	0	2	1	2	30
IU-South Bend	11/19	*	23	4-10	0-3	4-6	1-2	3	1	0	2	0	0	12
at #2/2 MSU	11/22	*	31	7-18	1-6	9-10	0-2	2	1	0	3	0	2	24
at Ga. Southern	11/27	*	36	13-18	3-7	10-12	1-8	9	0	3	4	0	3	39
vs. Troy	11/28	*	29	6-14	4-9	3-4	2-2	4	2	0	1	0	0	19
vs. ArkFort Smith	11/29	*	34	5-8	0-2	2-4	1-6	7	2	3	1	0	2	12
at #23/20 Butler	12/5	*	27	2-6	1-3	2-2	0-1	1	5	2	3	0	0	7
at #5/5 Purdue	12/9		32	6-14	3-4	6-6	2-7	9	2	1	4	1	0	21
Toledo	12/12	*	28	5-10	1-3	2-4	0-5	5	2	6	3	0	1	13
Concordia (Wis.)	12/19	*	27	8-13	1-3	4-5	1-5	6	0	6	4	0	0	21
at IPFW	12/22	*	31	9-16	4-7	1-4	2-4	6	3	1	3	0	1	23
at Akron	12/27	*	33	7-17	3-8	1-2	1-4	5	2	0	3	0	1	18
Milwaukee	12/31	*	37	6-15	4-7	6-6	0-5	5	0	2	3	0	2	22
Green Bay	1/2	*	36	6-14	2-3	4-4	0-8	8	3	1	4	0	2	18
at Detroit	1/8	*	27	6-10	1-1	0-1	0-2	2	5	3	6	0	2	13
2009-2010 Pct./Per Game		16-15	495 30.9	111-225 .493	37-82 .451	58-75 .773	15-63	78 4.9	35	30 1.9	49	2	19	317 19.8

Season Highs

 Points
 39, at Georgia Southern (11/27/09)

 Rebounds
 9, twice (M.R. 12/9/09)

 Assists
 6, twice (M.R. 12/19/09)

 FG Made
 13, at Georgia Southern (11/27/09)

 FT Made
 6, at North Carolina (11/15/09)

 FT Made
 10, at Georgia Southern (11/27/09)

Career Highs (at Valpo)

 Points
 39, at Georgia Southern (11/27/09)

 Rebounds
 9, twice (M.R. 12/9/09)

 Assists
 6, twice (M.R. 12/19/09)

 FG Made
 13, at Georgia Southern (11/27/09)

 FT Made
 10, at Georgia Southern (11/27/09)



Valparaiso at Wright State Sunday, January 10, 2010 - 3 p.m. CST

Men's Basketball Contact: Aaron Leavitt Aaron.Leavitt@valpo.edu 219.464.6953 (phone) * 219.464.5762 (fax) 1009 Union Street * Valparaiso, IN * 46383 www.valpoathletics.com



#45 RYAN BROEKHOFF

Guard * Freshman * 6'6" Frankston, Victoria, Australia/ Australian Institute of Sport

- Has played in all 16 games this season, starting six times
- Sharpshooter ranks 13th in league with a .400 3-point percentage
- Has scored in double figures twice this year
- Connected on four trifectas en route to career-high 17 points against Concordia 12/19
- Also pulled down career-best eight rebounds in win over the Falcons
- Scored 14 points, including three triples, at Georgia Southern 11/27
- Handed out four assists without a turnover 12/22 at IPFW

						wwn	.vaipoaisa	1103.00//1							
Ī	Opponent	Date	GS	Min	FG-FGA	3FG-FGA	FT-FTA	O-D	REB	PF	Α	ТО	Blk	Stl	Pts
	at Ball St.	11/13		9	1-4	1-3	0-0	0-0	0	1	0	0	1	1	3
	at #6/4 UNC	11/15		11	2-2	1-1	2-2	0-1	1	0	1	1	0	1	7
	IU-South Bend	11/19	*	12	0-1	0-1	0-0	0-2	2	0	2	2	0	0	0
	at #2/2 MSU	11/22		16	1-4	1-4	0-0	0-1	1	1	1	0	0	1	3
	at Ga. Southern	11/27	*	25	5-7	3-5	1-2	1-4	5	2	2	0	0	0	14
	vs. Troy	11/28	*	13	1-4	0-1	0-0	2-0	2	1	1	0	0	0	2
	vs. ArkFort Smith	11/29	*	6	1-5	0-1	0-0	1-0	1	0	1	0	0	0	2
	at #23/20 Butler	12/5	*	14	1-3	0-1	0-0	1-1	2	4	0	1	0	1	2
	at #5/5 Purdue	12/9	*	10	2-5	1-4	0-0	1-1	2	1	0	1	0	0	5
	Toledo	12/12		8	3-4	3-4	0-0	0-2	2	2	0	1	0	0	9
	Concordia (Wis.)	12/19		17	6-12	4-7	1-2	3-5	8	2	1	1	1	0	17
	at IPFW	12/22		20	1-3	0-2	5-6	1-1	2	1	4	0	1	2	7
	at Akron	12/27		17	2-3	1-1	0-0	1-0	1	1	1	1	0	0	5
	Milwaukee	12/31		7	1-2	1-1	0-0	0-0	0	0	0	1	1	1	3
	Green Bay	1/2		9	0-3	0-3	0-0	0-3	3	1	0	0	0	0	0
	at Detroit	1/8		6	0-1	0-1	0-0	1-1	2	1	0	0	0	0	0
	2009-2010		16-6	203	27-63	16-40	9-12	12-22		18	14	9	4	7	79
	Pct./Per Game			12.5	.429	.400	.750		2.1		0.9				4.9

	Season Highs
Points	17, Concordia (12/19/09)
Rebounds	8, Concordia (12/19/09)
Assists	4, at IPFW (12/22/09)
FG Made	6, Concordia (12/19/09)
3Pt Made	4, Concordia (12/19/09)
FT Made	5, at IPFW (12/22/09)

	Career Highs
Points	17, Concordia (12/19/09)
Rebounds	8, Concordia (12/19/09)
Assists	4, at IPFW (12/22/09)
FG Made	6, Concordia (12/19/09)
3Pt Made	4, Concordia (12/19/09)
FT Made	5, at IPFW (12/22/09)



#33 CHRIS HALVORSEN

Forward * Freshman * 6'8" St. Paul, Minn./ Henry Sibley

- Has appeared in eight games this year for the Crusaders
- Connected on both shot attempts for four points against Toledo 12/12
- Has registered a pair of rebounds on three occasions, most recently in win over Concordia 12/19
- Handed out two assists twice this year



#42 MILOS MILOSEVIC

Forward * Sophomore * 6'7"
Bar, Montenegro/Oakmont (Calif.) H.S.
[Yuba College]

- Has seen action in 11 games during first year in Crusader uniform
- Connected on only shot attempt in three minutes last time out at Detroit
- Broken into the scoring column five times, including four points 11/28 vs. Troy in a career-high 13 minutes
- Also pulled down three rebounds against the Trojans
- Registered a pair of assists in win over IU-South Bend 11/19


	Season Highs
Points	4, Toledo (12/12/09
Rebounds	2, three times (M.R. 12/19/09
Assists	2, twice (M.R. 12/19/09
FG Made	2, Toledo (12/12/09
3Pt Made	None

FT Made 1, three times (M.R. 12/27

	Career Highs
Points	4, Toledo (12/12/0
Rebounds	2, three times (M.R. 12/19/0
Assists	2, twice (M.R. 12/19/0
FG Made	2, Toledo (12/12/0
3Pt Made	Nor
FT Made	1, three times (M.R. 12/27/0

		_	
	Season Highs		
Points	4, vs. Troy (11/28/09)	1	l
Rebounds	3, vs. Troy (11/28/09)	1	l
Assists	2, IUSB (11/19/09)		l
FG Made	2, vs. Troy (11/28/09)	1	l
3Pt Made	None	ı	3
ET Mode 1	at Coorgia Southorn (11/27/00)	ı	i

Career Highs (at Valpo)								
Points	4, vs. Troy (11/28/09)							
Rebounds	3, vs. Troy (11/28/09)							
Assists	2, IUSB (11/19/09)							
FG Made	2, vs. Troy (11/28/09)							
3Pt Made	None							
FT Made 1	, at Georgia Southern (11/27/09)							



Valparaiso at Wright State Sunday, January 10, 2010 - 3 p.m. CST

> Men's Basketball Contact: Aaron Leavitt Aaron.Leavitt@valpo.edu 219.464.6953 (phone) * 219.464.5762 (fax) 1009 Union Street * Valparaiso, IN * 46383 nvw.valpoathletics.com



#3 HRVOJE VUCIC

Center * Freshman * 7'1" Split, Croatia/ Faust Vrancic

- Has not played in a game this season in anticipation of using year as a redshirt season.
- Played basketball in Croatia for Cibona Zagreb, playing for squad in Nike International Junior Tournament each of the last two years
- Averaged 7.8 points and 4.0 rebounds per game in the 2008 tournament, including a 21-point, eightrebound effort in win over Eldo Caserta



#11 NICK SHELTON

Guard * Sophomore * 5'11" Frankenmuth, Mich./ Frankenmuth

- Walk-on has made seven appearances this year for Valpo
- Scored first career field goal at #2/2 Michigan State 11/22
- Handed out first career assist in win over Toledo 12/12
- Came up with an offensive rebound and a steal 12/19 against Concordia

#15 ERIK BUGGS

Guard * Sophomore * 5'10" Memphis, Tenn./ Mitchell

- Appeared in six of season's first seven games, making one start, before announcing intention to sit out remainder of season in anticipation of applying for Medical Hardship Waiver due to injury
- Started win over Arkansas-Fort Smith 11/29, registering three points, three rebounds and three assists
- Handed out season-best four assists vs. Troy 11/28
- Scored season-high five points against IU-South Bend 11/19

Career Highs

Points 2, twice (M.R. 11/22/09)
Rebounds 1, six times (M.R. 12/19/09)
Assists 1, Toledo (12/12/09)
FG Made 1, at Michigan St. (11/22/09)
3Pt Made None
FT Made 2, Detroit (1/8/09)

Points 5, IUSB (11/19/09) Rebounds 3, vs. Ark.-Fort Smith (11/29/09) Assists 4, vs. Troy (11/28/09) FG Made 1, three times (M.R. 11/29/09) FT Made 3, IUSB (11/19/09)

Career Highs Points Rebounds Assists FG Made 3Pt Made FT Made Career Highs 16, vs. San Diego (11/21/08) 7, Milwaukee (1/22/09) 8, at UCF (12/22/08) 6, three times (M.R. 1/22/09) 3, vs. San Diego (11/21/08) 4, UCF (11/18/08)

2009-2010 Valparaiso Basketball Valparaiso Combined Team Statistics (as of Jan 08, 2010) All games

RECORD:	OVERALL	HOME	AWAY	NEUTRAL
ALL GAMES	6-10	4-1	1-8	1-1
CONFERENCE	1-3	1-1	0-2	0-0
NON-CONFERENCE	5-7	3-0	1-6	1-1

					Total		3-Poir	nt	F-Thro	W	- 1	Rebou	nds									
##	Player	gp-gs	min	avg	fg-fga	fg%	3fg-fga	3fg%	ft-fta	ft%	off	def	tot	avg	pf	dq	а	to	blk	stl	pts	avg
32	WOOD, Brandon	16-14	495	30.9	111-225	.493	37-82	.451	58-75	.773	15	63	78	4.9	35	2	30	49	2	19	317	19.8
04	JOHNSON, Cory	16-15	457	28.6	95-166	.572	3-7	.429	64-93	.688	40	56	96	6.0	42	2	18	36	11	21	257	16.1
10	McPHERSON, Brando	16-10	419	26.2	50-123	.407	26-63	.413	34-40	.850	4	22	26	1.6	44	1	42	31	2	9	160	10.0
14	LITTLE, Howard	16-11	380	23.8	38-85	.447	5-25	.200	13-26	.500	27	42	69	4.3	40	3	25	23	4	24	94	5.9
01	ROGERS, Michael	16-5	308	19.3	32-75	.427	14-38	.368	10-14	.714	12	23	35	2.2	24	0	16	22	2	10	88	5.5
45	BROEKHOFF, Ryan	16-6	200	12.5	27-63	.429	16-40	.400	9-12	.750	12	22	34	2.1	18	0	14	9	4	7	79	4.9
23	KENNEY, Matt	16-5	306	19.1	22-54	.407	8-27	.296	14-18	.778	8	20	28	1.8	31	0	37	9	2	16	66	4.1
20	KURTH, Tommy	15-7	287	19.1	8-24	.333	7-20	.350	4-9	.444	1	26	27	1.8	23	0	23	11	1	15	27	1.8
15	BUGGS, Erik	6-1	80	13.3	3-5	.600	1-3	.333	3-4	.750	0	7	7	1.2	15	2	13	10	0	4	10	1.7
05	WITT, Cameron	14-1	142	10.1	10-32	.313	0-1	.000	0-1	.000	6	17	23	1.6	38	2	9	16	3	1	20	1.4
42	MILOSEVIC, Milos	11-0	73	6.6	6-14	.429	0-1	.000	1-2	.500	2	9	11	1.0	15	0	3	4	1	1	13	1.2
33	HALVORSEN, Chris	9-0	40	4.4	3-4	.750	0-0	.000	3-7	.429	1	5	6	0.7	4	0	5	4	0	1	9	1.0
11	SHELTON, Nick	7-0	13	1.9	1-1	1.000	0-0	.000	0-1	.000	1	0	1	0.1	0	0	1	3	0	1	2	0.3
	Team										27	25	52		1			5				
	Total	16	3200		406-871	.466	117-307	.381	213-302	.705	156	337	493	30.8	330	12	236	232	32	129	1142	71.4
	Opponents	16	3200		401-850	.472	104-275	.378	280-408	.686	173	352	525	32.8	275	-	221	231	56	115	1188	74.2

TEAM STATISTICS	VALPO	OPP
SCORING	1142	1188
Points per game	71.4	74.2
Scoring margin	-2.9	-
FIELD GOALS-ATT	406-871	401-850
Field goal pct	.466	.472
3 POINT FG-ATT	117-307	104-275
3-point FG pct	.381	.378
3-pt FG made per game	7.3	6.5
FREE THROWS-ATT	213-302	280-408
Free throw pct	.705	.686
F-Throws made per game	13.3	17.5
REBOUNDS	493	525
Rebounds per game	30.8	32.8
Rebounding margin	-2.0	-
ASSISTS	236	221
Assists per game	14.8	13.8
TURNOVERS	232	231
Turnovers per game	14.5	14.4
Turnover margin	-0.1	-
Assist/turnover ratio	1.0	1.0
STEALS	129	115
Steals per game	8.1	7.2
BLOCKS	32	56
Blocks per game	2.0	3.5
ATTENDANCE	13319	65855
Home games-Avg/Game	5-2664	9-7188
Neutral site-Avg/Game	-	2-581

Score by Periods	1st	2nd	Totals
Valparaiso	535	607	1142
Opponents	552	636	1188

	Date	Opponent		Score	Att.
	11/13/09	at Ball State	L	78-88	4175
	11/15/09	at #6/4 North Carolina	L	77-88	17020
	11/19/09	IU-SOUTH BEND	W	78-56	2468
	11/22/09	at #2/2 Michigan State	L	60-90	14759
	11/27/09	at Georgia Southern	W	97-89	1587
	11/28/09	vs Troy	L	64-80	598
	11/29/09	vs Arkansas-Fort Smith	W	86-74	564
k	12/5/09	at #23/20 Butler	L	67-84	6125
	12/09/09	at #5/5 Purdue	L	62-86	14034
	12/12/09	TOLEDO	W	81-49	3278
	12/19/09	CONCORDIA (WIS.)	W	83-57	2423
	12/22/09	at IPFW	L	72-75	1891
	12/27/09	at Akron	L	57-77	2825
*	12/31/09	MILWAUKEE	W	55-54	2388
k	01/02/10	GREEN BAY	L	58-64	2762
k	1/08/10	at Detroit	L	67-77	2277

^{* -} Conference game

2009-2010 Valparaiso Basketball Valparaiso Combined Team Statistics (as of Jan 08, 2010) Conference games

RECORD:	OVERALL	HOME	AWAY	NEUTRAL
ALL GAMES	1-3	1-1	0-2	0-0
CONFERENCE	1-3	1-1	0-2	0-0
NON-CONFERENCE	0-0	0-0	0-0	0-0

					Total		3-Poi	nt	F-Thro	w	Rebounds		Rebounds		Rebounds		Rebounds		Rebounds		Rebounds									
##	Player	gp-gs	min	avg	fg-fga	fg%	3fg-fga	3fg%	ft-fta	ft%	off	def	tot	avg	pf	dq	а	to	blk	stl	pts	avg								
04	JOHNSON, Cory	4-3	121	30.3	21-38	.553	3-3	1.000	22-25	.880	5	13	18	4.5	14	1	4	8	2	3	67	16.8								
32	WOOD, Brandon	4-3	127	31.8	20-45	.444	8-14	.571	12-13	.923	0	16	16	4.0	13	2	8	16	0	6	60	15.0								
14	LITTLE, Howard	4-2	95	23.8	14-23	.609	0-5	.000	4-9	.444	9	9	18	4.5	8	1	6	6	1	6	32	8.0								
01	ROGERS, Michael	4-2	119	29.8	11-26	.423	5-11	.455	1-2	.500	2	6	8	2.0	10	0	5	8	1	1	28	7.0								
23	KENNEY, Matt	4-1	85	21.3	7-17	.412	4-10	.400	0-0	.000	1	4	5	1.3	11	0	8	3	2	4	18	4.5								
10	McPHERSON, Brando	4-1	93	23.3	6-22	.273	1-8	.125	5-6	.833	2	1	3	0.8	9	0	11	9	1	3	18	4.5								
05	WITT, Cameron	2-0	26	13.0	3-6	.500	0-0	.000	0-1	.000	4	5	9	4.5	2	0	0	3	1	0	6	3.0								
20	KURTH, Tommy	4-2	85	21.3	3-6	.500	3-5	.600	2-3	.667	0	8	8	2.0	6	0	6	2	0	2	11	2.8								
45	BROEKHOFF, Ryan	4-1	36	9.0	2-9	.222	1-6	.167	0-0	.000	2	5	7	1.8	6	0	0	2	1	2	5	1.3								
42	MILOSEVIC, Milos	2-0	11	5.5	1-3	.333	0-0	.000	0-0	.000	1	1	2	1.0	2	0	0	2	0	0	2	1.0								
33	HALVORSEN, Chris	1-0	2	2.0	0-0	.000	0-0	.000	0-0	.000	0	0	0	0.0	0	0	0	0	0	1	0	0.0								
	Team										8	6	14					1												
	Total	4	800		88-195	.451	25-62	.403	46-59	.780	34	74	108	27.0	81	4	48	60	9	28	247	61.8								
	Opponents	4	800		89-190	.468	26-74	.351	75-101	.743	39	78	117	29.3	59	-	48	51	11	35	279	69.8								

TEAM STATISTICS	VALPO	OPP
SCORING	247	279
Points per game	61.8	69.8
Scoring margin	-8.0	-
FIELD GOALS-ATT	88-195	89-190
Field goal pct	.451	.468
3 POINT FG-ATT	25-62	26-74
3-point FG pct	.403	.351
3-pt FG made per game	6.3	6.5
FREE THROWS-ATT	46-59	75-101
Free throw pct	.780	.743
F-Throws made per game	11.5	18.8
REBOUNDS	108	117
Rebounds per game	27.0	29.3
Rebounding margin	-2.2	-
ASSISTS	48	48
Assists per game	12.0	12.0
TURNOVERS	60	51
Turnovers per game	15.0	12.8
Turnover margin	-2.2	-
Assist/turnover ratio	0.8	0.9
STEALS	28	35
Steals per game	7.0	8.8
BLOCKS	9	11
Blocks per game	2.3	2.8
ATTENDANCE	5150	8402
Home games-Avg/Game	2-2575	2-4201
Neutral site-Avg/Game	-	0-0

Score by Periods	1st	2nd	Totals
Valparaiso	123	124	247
Opponents	116	163	279

	Date	Opponent		Score	Att.
*	12/5/09	at #23/20 Butler	L	67-84	6125
*	12/31/09	MILWAUKEE	W	55-54	2388
*	01/02/10	GREEN BAY	L	58-64	2762
*	1/08/10	at Detroit	L	67-77	2277

^{* -} Conference game

Official Basketball Box Score -- Game Totals -- Final Statistics Valparaiso vs Detroit 01/08/10 7:00 p.m. at Calihan Hall, Detroit, MI

Valparaiso 67 • 6-10 (1-3 HL)

			Total	3-Ptr		Re	boun	ds į							
##	Player		FG-FGA	FG-FGA	FT-FTA	Off	Def	Tot	PF	TP	Α	TO	Blk	Stl	Min
04	JOHNSON, Cory	f	10-16	3-3	8-10	3	2	5	2	31	2	1	1	1	37
01	ROGERS, Michael	g	2-6	1-2	0-0	1	2	3	3	5	1	3	0	0	32
14	LITTLE, Howard	g	3-3	0-0	0-0	3	4	7	1	6	2	1	0	2	20
20	KURTH, Tommy	g	1-3	1-2	0-0	0	4	4	1	3	1	1	0	1	28
32	WOOD, Brandon	g	6-10	1-1	0-1	0	2	2	5	13	3	6	0	2	27
10	McPHERSON, Brandon		1-5	0-3	0-0	0	0	0	3	2	1	3	0	0	21
23	KENNEY, Matt		2-6	1-3	0-0	0	2	2	2	5	4	0	0	2	26
42	MILOSEVIC, Milos		1-1	0-0	0-0	0	0	0	1	2	0	1	0	0	3
45	BROEKHOFF, Ryan		0-1	0-1	0-0	1	1	2	1	0	0	0	0	0	6
	Team					0	1	1				1			
	Totals		26-51	7-15	8-11	8	18	26	19	67	14	17	1	8	200

FG % 1st Half: 14-24 2nd half: 12-27 44.4% 51.0% 58.3% Game: 26-51 3FG % 1st Half: 4-7 57.1% 2nd half: 37.5% 7-15 3-8 Game: 46.7% FT % 1st Half: 2-5 40.0% 2nd half: 100.0% 8-11 72.7% 6-6 Game:

Deadball Rebounds 1,1

Detroit 77 • 11-5 (4-1 HL)

		Total	3-Ptr		Re	boun	ds							
##	Player	FG-FGA	FG-FGA	FT-FTA	Off	Def	Tot	PF	TP	Α	TO	Blk	Stl	Min
00	KEELING, Xavier f	4-6	0-2	7-10	1	2	3	3	15	3	1	0	2	30
15	KENNEDY, Thomas f	6-13	2-3	3-4	3	3	6	0	17	2	2	0	0	38
32	HOLMAN, Eli c	7-9	0-0	4-6	5	7	12	2	18	4	2	2	0	35
01	SIMON, Chase g	5-9	2-4	2-4	0	3	3	3	14	2	5	1	2	32
11	PAYNE, Woody g	1-2	0-0	1-2	0	1	1	1	3	3	4	0	4	33
03	LEE, Lamar	0-5	0-5	2-2	1	0	1	1	2	0	0	0	0	8
04	EATMON, Curtis	0-0	0-0	0-0	0	0	0	0	0	1	0	0	0	3
05	FOSTER, Donavan	2-4	2-2	0-0	1	0	1	1	6	0	0	0	0	8
24	STEPHENS, Eulis	0-2	0-1	0-0	1	0	1	0	0	0	0	0	0	5
30	BLUE, Eugene	1-1	0-0	0-0	0	2	2	0	2	0	0	1	0	8
	Team				0	1	1							
	Totals	26-51	6-17	19-28	12	19	31	11	77	15	14	4	8	200

FG % 1st Half: 8-23 34.8% 2nd half: 18-28 64.3% Game: 26-51 51.0% 3FG % 1st Half: 1-6 16.7% 2nd half: 5-11 45.5% Game: 6-17 35.3% FT % 1st Half: 7-11 63.6% 2nd half: 12-17 70.6% Game: 19-28 67.9%

Deadball Rebounds 3

Officials: Lamar Simpson, Lamont Simpson, Terry Wymer

Technical fouls: Valparaiso-None. Detroit-None.

Attendance: 2277

Score by periods	1st	2nd	Total
Valparaiso	34	33	67
Detroit	24	53	77

	ın	Off	2nd	Fast	
Points	Paint	T/O	Chance	Break	Bench
VALPO	34	9	14	11	9
DETROIT	36	21	14	15	10

Last FG - VALPO 2nd-00:13, DETROIT 2nd-01:11. Largest lead - VALPO by 10 1st-00:56, DETROIT by 13 2nd-00:27. Score tied - 3 times. Lead changed - 6 times.

2009-2010 Valparaiso Basketball Valparaiso Points-Rebounds-Assists (as of Jan 09, 2010) All games

				01	04	05	10	11	14	15
Opponent	Date	Score		ROGERS,MIC	JOHNSON,CO	WITT, CAMER	MCPHERSON,	SHELTON,NI	LITTLE,HOW	BUGGS,ERIK
at Ball State	11/13/09	78-88	L	6-2-1	21-9-0	0-1-1	11-3-6	DNP	10-3-0	0-0-1
at #6/4 North Carolina	11/15/09	77-88	L	0-1-2	7-5-4	0-1-4	20-2-0	DNP	2-4-0	0-0-0
IU-SOUTH BEND	11/19/09	78-56	W	4-6-0	16-12-1	0-0-0	25-1-2	0-0-0	11-4-2	5-2-3
at #2/2 Michigan State	11/22/09	60-90	L	4-4-1	16-2-1	0-0-0	9-2-3	2-0-0	2-6-3	DNP
at Georgia Southern	11/27/09	97-89	W	7-1-0	14-5-2	2-1-1	10-3-6	DNP	6-4-4	0-0-2
vs Troy	11/28/09	64-80	L	0-0-0	11-8-0	6-3-2	6-1-3	0-0-0	2-2-0	2-2-4
vs Arkansas-Fort Smith	11/29/09	86-74	W	9-1-1	26-9-2	2-0-0	18-2-4	DNP	10-5-3	3-3-3
at #23/20 Butler	12/5/09	67-84	L	12-2-2	17-5-2	DNP	6-2-3	DNP	14-2-3	DNP
at #5/5 Purdue	12/09/09	62-86	L	7-2-1	11-4-2	0-2-0	4-0-1	0-0-0	1-3-0	DNP
TOLEDO	12/12/09	81-49	W	9-3-1	15-9-1	2-2-1	15-1-3	0-0-1	5-3-0	DNP
CONCORDIA (WIS.)	12/19/09	83-57	W	11-5-3	20-5-1	2-2-0	8-5-1	0-1-0	2-6-5	DNP
at IPFW	12/22/09	72-75	L	2-1-0	22-8-0	0-1-0	8-1-2	DNP	5-7-0	DNP
at Akron	12/27/09	57-77	L	1-1-1	11-2-0	0-1-0	8-2-0	0-0-0	6-4-2	DNP
MILWAUKEE	12/31/09	55-54	W	8-2-1	5-5-0	2-5-0	3-0-3	DNP	2-4-0	DNP
GREEN BAY	01/02/10	58-64	L	3-1-1	14-3-0	4-4-0	7-1-4	DNP	10-5-1	DNP
at Detroit	01/08/10	67-77	L	5-3-1	31-5-2	DNP	2-0-1	DNP	6-7-2	DNP
				20	23	32	33	42	45	
Opponent	Date	Score		KURTH,TOMM	KENNEY,MAT	WOOD,BRAND	HALVORSEN,	MILOSEVIC,	BROEKHOFF,	
at Ball State	11/13/09	78-88	Т	0-1-5	2-2-2	25-5-2	0-0-0	DNP	3-0-0	-

				20	23	32	33	42	45
Opponent	Date	Score		KURTH,TOMM	KENNEY,MAT	WOOD,BRAND	HALVORSEN,	MILOSEVIC,	BROEKHOFF,
at Ball State	11/13/09	78-88	L	0-1-5	2-2-2	25-5-2	0-0-0	DNP	3-0-0
at #6/4 North Carolina	11/15/09	77-88	L	3-0-0	8-3-3	30-1-0	DNP	0-0-0	7-1-1
IU-SOUTH BEND	11/19/09	78-56	W	3-1-0	0-2-1	12-3-0	2-0-0	0-1-2	0-2-2
at #2/2 Michigan State	11/22/09	60-90	L	0-1-1	0-2-2	24-2-0	0-2-0	0-1-0	3-1-1
at Georgia Southern	11/27/09	97-89	W	0-0-0	2-1-2	39-9-3	DNP	3-2-1	14-5-2
vs Troy	11/28/09	64-80	L	0-2-2	11-0-2	19-4-0	1-0-2	4-3-0	2-2-1
vs Arkansas-Fort Smith	11/29/09	86-74	W	DNP	2-3-7	12-7-3	DNP	2-1-0	2-1-1
at #23/20 Butler	12/5/09	67-84	L	6-1-2	3-1-0	7-1-2	0-0-0	0-2-0	2-2-0
at #5/5 Purdue	12/09/09	62-86	L	3-0-2	9-3-2	21-9-1	1-2-0	0-0-0	5-2-0
TOLEDO	12/12/09	81-49	W	4-4-2	5-3-2	13-5-6	4-0-1	0-1-0	9-2-0
CONCORDIA (WIS.)	12/19/09	83-57	W	0-3-4	0-1-4	21-6-6	0-2-2	2-0-0	17-8-1
at IPFW	12/22/09	72-75	L	3-6-1	2-2-1	23-6-1	DNP	DNP	7-2-4
at Akron	12/27/09	57-77	L	0-1-0	7-1-1	18-5-0	1-0-0	DNP	5-1-1
MILWAUKEE	12/31/09	55-54	W	0-2-2	10-2-2	22-5-2	DNP	DNP	3-0-0
GREEN BAY	01/02/10	58-64	L	2-1-1	0-0-2	18-8-1	DNP	DNP	0-3-0
at Detroit	01/08/10	67-77	L	3-4-1	5-2-4	13-2-3	DNP	2-0-0	0-2-0